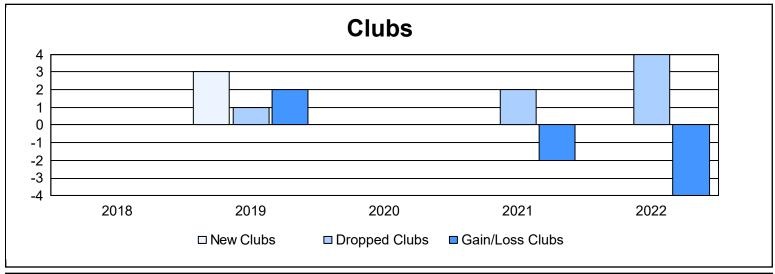
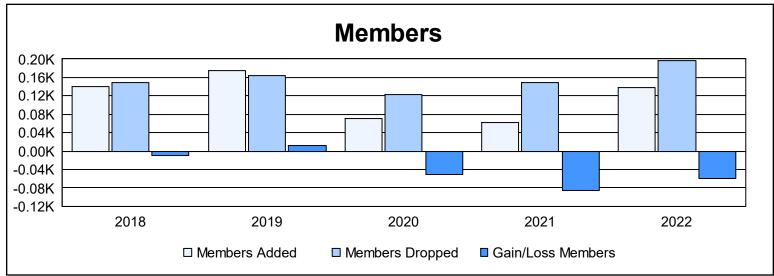
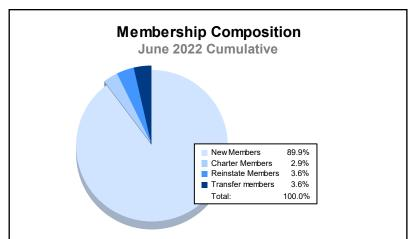
District 14 T

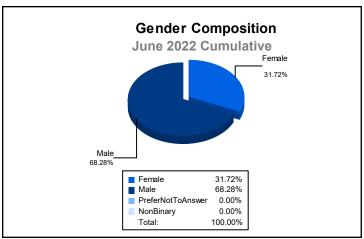
As of June 2022 Cumulative

Year	New Clubs	Dropped Clubs	Gain/ Loss Clubs	New Members	Charter Members	Reinstate Members	Transfer Members	Total Member Added	Total Members Dropped	Gain/ Loss Members
2017-2018	0	0	0	126	4	3	7	140	149	-9
2018-2019	3	1	2	98	69	6	1	174	163	11
2019-2020	0	0	0	57	6	4	4	71	122	-51
2020-2021	0	2	-2	53	3	6	1	63	148	-85
2021-2022	0	4	-4	124	4	5	5	138	197	-59
Average	1	1	-1	92	17	5	4	117	156	-39









MBR0065 Page 2 of 2 9/12/2022 2:34:09PM